

Welcome to Our Woodland Garden

A Brief History

The evolution of a garden – 2008 to2020

- Our house sits on one acre of land shaped somewhat like a piece of pie.
- The majority of our garden is located to the side of our house.
- When we moved in, the area to the side of the house had large white pine trees, volunteer holly trees, lots of poison ivy and weeds.
- In 2008 we began the process of creating our garden.

First Job was to Prepare for Planting

Clear out weeds and poison ivy











Large Stones, Rocks and Slate are Delivered







Rocks, Stones and Slate are added to the Landscape









Small Patio being built

Planting Begins










Dry River Bed Installed






John Sitting on Stone Bench – Small patio

Pergola John Built Over Small Patio





Large portion of Dead Tree Left for Birds as per Recommendation of Conservationists




Our Garden Summer 2020

A Selection of Plants



Sweet Woodruff (Galiun odoratum) a ground cover






• • • • • • • • • • •

Climbing Hydrangea (Hydrangea anomala ssp. petiolaris)



Trellis John built for a climbing hydrangea



Hydrangea grew up and over trellis

• • • • • • • • • • •





Clematis Vine

Ostrich Fern






Japanese Painted Fern

•••••

Virginia Sweetspire








Astible and Kousa Dogwood






• Hydrangea at edge of dry river bed



Cherry Tree

























On Left -- rocks and slate from removed pond. On right – John reused rocks and slate to build a "planter". Now to decide what to plant.

Work never ends





Experiment to deter deer

Emits high pitched sound (ultrasonic) we cannot hear -- designed to disturb deer

Contractors who have worked with us over the years on our ongoing project --

- Jonathon Christ Landscaping
- Outdoor Design Group
- Bressler's Nursery
- Davey Tree Experts
- Pinehurst Nursery

